# Lutron Caséta Wireless

Adjust your lights with a remote control



### Control your lights from anywhere:

Turn off lights from your bedside

Turn lights on from your car, purse, or pocket

Dim lights for a movie

### Add a wall control wherever you want it:

Mount Pico remote control to any surface

No need to cut holes or pull new wires

Battery operated—requires no external power or wiring

### Ultra-reliable operation:

Patented Clear Connect wireless technology Works around corners and through walls

#### Check out our videos:

- Caséta Wireless Overview
- How to install Caséta Wireless dimmers



#### **Visit**

#### www.casetawireless.com for:

- How-to videos as seen on YouTube
- Complete list of compatible light bulbs
- Additional product information

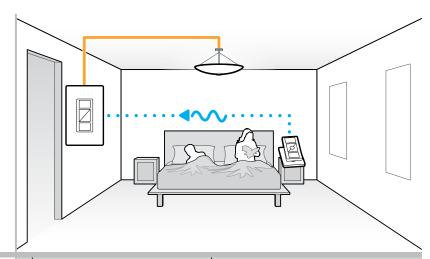


# Caséta Wireless in your home:



# Turn lights off from your bedside

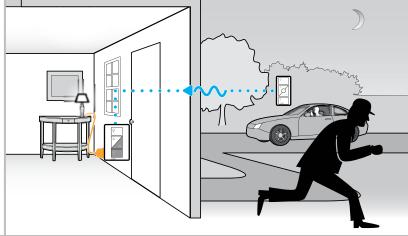
No need to get out of bed. Simply turn the lights off from your bedside and drift into sleep.





# Turn lights on as you arrive home

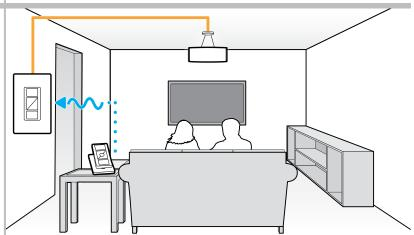
Scare off the burglar as you pull into the driveway.





# **Dim lights** for a movie

Add some magic by controlling lights from the couch. The movie begins when the lights start to dim.



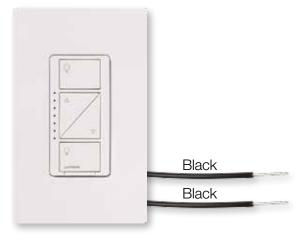
# Caséta Wireless product information

## Easy to install



Plug-in lamp dimmer

• simply plugs in



### In-wall light dimmer

- Install in as little as 15 minutes
- Mistake-proof wiring
- No polarity for line or load wiring



#### Pico remote control

- Battery-powered and can be mounted anywhere
- 10 year battery life

# Caséta Wireless works with energy-efficient, dimmable light bulbs



LED





Halogen



**CFL** 

Incandescent

- The Lutron LED Center of Excellence is the industry resource for LED control 1.877.DIM.LED8 or LEDS@lutron.com
- Patent-pending technology ensures superior performance with dimmable LED and CFL light bulb models as well as incandescent bulbs
- UL Listed to dim over 250 different LED and CFL light bulbs. The bulb list is available at www.casetawireless.com
- Use different light bulb types on the same dimmer

### 6 ways to use your Pico remote control



In your hand



On a table

On the wall













From your car From your purse

From your pocket

# **Caséta Wireless ordering information**

IN-WALL LIGHT	Model number	Specifications	Voltage
DIMMER	PD-6WCL-XX <sup>†</sup>	Single pole/multi-location* 150W dimmable CFL/LED, 600W incandescent/halogen 434MHz	120 V~
			no polarity for line or load wiring
PLUG-IN	PD-3PCL-WH	Use with one or two lamps	120 V~
LAMP DIMMER		100W dimmable CFL/LED 300W incandescent/halogen, 434MHz	plugs into a standard receptacle
PICO® REMOTE	PJ2-3BRL-XX <sup>†</sup> -L01R	3-button with raise/lower and	3V=== 10 mA
CONTROL		light icon engraving 434 MHz	uses single CR 2032
		additional styles available, please visit <b>www.casetawireless.com</b> to view the full selection	battery
WALLPLATE	PICO-WBX-ADAPT	Wallplate Bracket allows for easy	
BRACKET		installation of a Pico remote control over an existing wallbox or directly on any wall surface	
CAR VISOR CLIP	PICO-CAR-CLIP	Provides an easy way to attach a Pico	
Tile O		remote control to your car's sun visor	
TABLETOP	L-PED1-YY <sup>††</sup>	Pico wireless control single pedestal	
PEDESTALS	L-PED2-YY <sup>††</sup> L-PED3-YY <sup>††</sup>	Pico wireless control double pedestal Pico wireless control triple pedestal	
	L-PED4-YY <sup>††</sup>	Pico wireless control quadruple pedestal	

<sup>\*</sup> For multi-location applications, replace additional switches with Pico remote controls using Wallplate Brackets.

Gloss colors: White (WH) ivory (IV) light almond (LA) white/gray (WG) black (BL)

# Visit www.casetawireless.com for: You

- How-to videos as seen on YouTube
- Complete list of compatible light bulbs
- Additional product information





<sup>&</sup>lt;sup>†</sup> XX denotes gloss color suffix (below)

<sup>††</sup> YY denotes availability in white or black gloss color